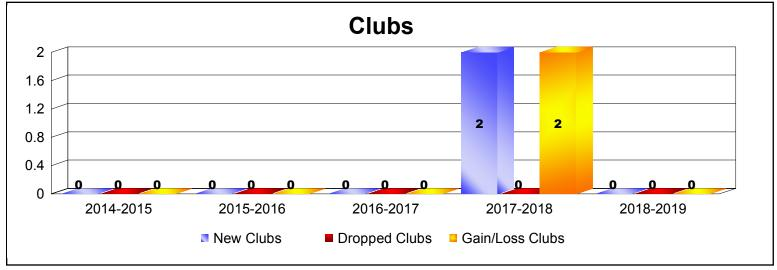
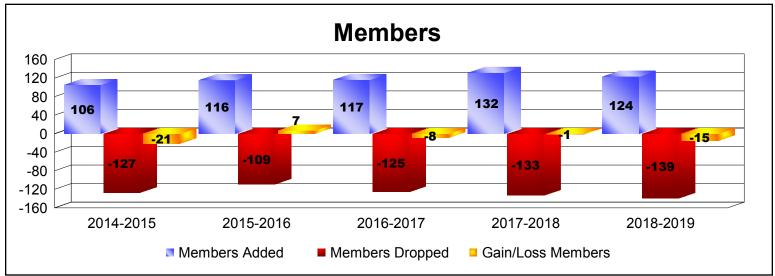
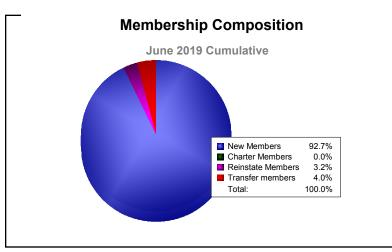
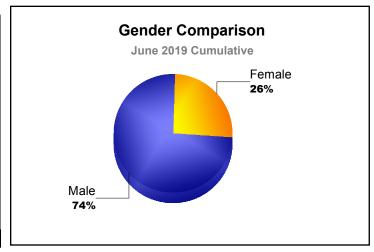
District 103CE As of June 2019 Cumulative

Year	New Clubs	Dropped Clubs	Gain/ Loss Clubs	New Members	Charter Members	Reinstate Members	Transfer Members	Total Member Added	Total Members Dropped	Gain/ Loss Members
2014-2015	0	0	0	92	0	3	11	106	-127	-21
2015-2016	0	0	0	103	0	5	8	116	-109	7
2016-2017	0	0	0	104	0	4	9	117	-125	-8
2017-2018	2	0	2	81	40	3	8	132	-133	-1
2018-2019	0	0	0	115	0	4	5	124	-139	-15
Average	0	0	0	99	8	4	8	119	-127	-8









MBR0065 Page 1 of 1 10/3/2019 3:07:53PM